



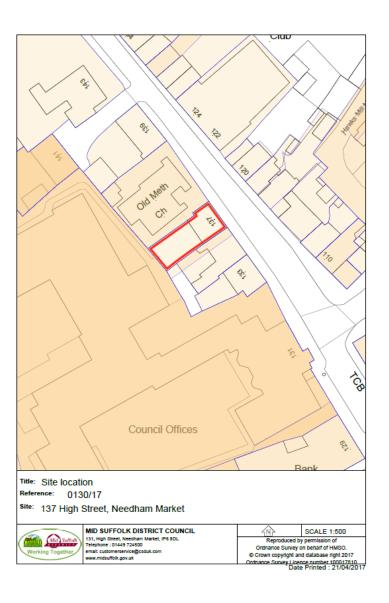


Verbal Updates:

- Confirmation and summary of any 3rd Party representations received not previously issued to members.
- Confirmation and summary of any consultee responses received not previously issued to members
- Confirmation of any changes to recommendation, conditions or reasons.



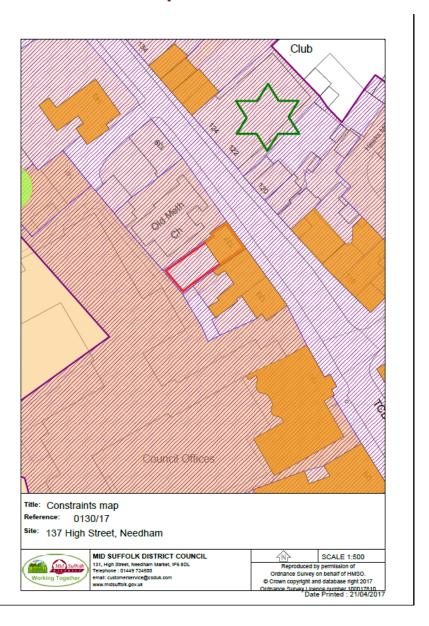
Site Location Plan Slide 3





Constraints Map

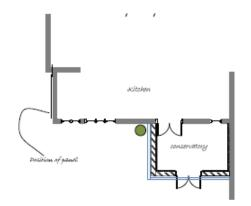
Slide 4

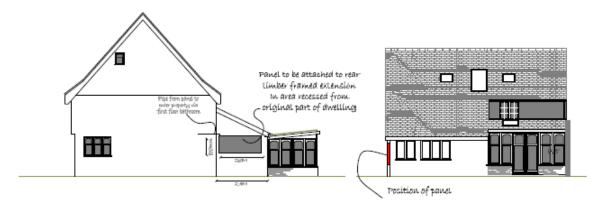




Proposed plans

Slide 5





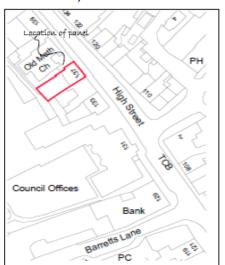
Schedule of works

- a) check wall is sound and locate timber stude.
 attach stainless steel lightweight brackets to stude.
- 3) have panel off brackets and non-pipe work into bathroom through side wall.
- 4) connect the panel pigework to the thermal box within the abing curboard and to the existing immersion cylinder.
- maker groud state gabite wall, and redecembe with existing paint if required


indicative photo showing brackets



Block plan (1-500)



Site location plan (1-1250)





Floor plan Slide 6

